

COMMONWEALTH of VIRGINIA

Commonwealth Transportation Board

W. Sheppard Miller, III Chairperson

1401 East Broad Street Richmond, Virginia 23219 (804) 482-5818 Fax: (804) 786-2940

MINUTES MEETING OF THE COMMONWEALTH TRANSPORTATION BOARD WORKSHOP MEETING

VDOT Central Auditorium 1221 East Broad Street Richmond, Virginia 23219 February 21, 2023 10:30 a. m.

The workshop meeting of the Commonwealth Transportation Board was held in the Central Office Auditorium of the Virginia Department of Transportation in Richmond, Virginia, on February 21, 2023. The Chairman, Sheppard Miller, presided and called the meeting to order at 10:39 a.m.

Present: Messrs, Brown, Coleman, Dodson, Fowlkes, Kasprowicz, Lawson, Laird, Merrill, Smoot, Stant, Yates; Ms. Hynes, Ms. Sellers Mr. Brich, ex officio, Commissioner of Highways and Ms. DeBruhl, ex officio, Director of the Department of Rail and Public Transportation.

Absent: Messr. Byers

Agenda Item 1. SMARTSCALE Program Review

Ronique Day, Office Intermodal Planning and Investment

Young Ho Chang, ATCS

Referenced by attachment of presentation.

Agenda Item 2. Virginia Passenger Rail Authority Recommended Budget for FY2024

Steve Pittard, Virginia Passenger Rail Authority

Referenced by attachment of presentation.

Agenda Item 3. FY 2023 – Update Urban Street Maintenance Payments

Laura Farmer, Virginia Department of Transportation Russell Dudley, Virginia Department of Transportation

Referenced by attachment of presentation.

Agenda Item 4. VTRANS Update

Jitender Ramchandani, Office Intermodal Planning and Investment

Referenced by attachment of presentation.

Agenda Item 5. Director's Items

Jennifer DeBruhl, Virginia Department of Rail and Public Transportation

Agenda Item 6. Commissioner's Items

Stephen Brich, Virginia Department of Transportation

Minutes Commonwealth Transportation Board Workshop Session February 21, 2023 Page 2

Agenda Item 7. Secretary's Items

Shep Miller, Secretary of Transportation

ADJOURNMENT:

The meeting adjourned at 12:17 p.m. on February 21, 2023.

Respectfully Submitted:

Carol Mathis, Assistant Secretary to the Board

###



COMMONWEALTH of VIRGINIA

Office of the

SECRETARY of TRANSPORTATION

SMART SCALE Process Review

February 21, 2023













Background

- SMART SCALE is the CTB's project prioritization tool developed to meet the requirements of Chapter 726 of the 2014 Virginia Acts of Assembly.
 - The SMART SCALE process has been used since 2016 (5 Rounds) to inform the CTB on project funding decisions.
- Secretary Miller directed OIPI to conduct a full review of the SMART SCALE Process, in collaboration with VDOT and DRPT. Focused on:
 - Obtaining input from CTB members, stakeholders, legislators, and other concerned parties
 - Review of the related Code requirements and the CTB's SMART SCALE Policy
 - Process analysis of the outcomes of the past funding rounds
- The objective of the process review is to ensure it is meeting the intended goal to identify the projects that provide the greatest benefit for the investment.

Key Components of SMART SCALE Process Review



Statistical Analysis

Analysis of the performance and outcomes of the past funding rounds

Identification of potential biases and related causes



Survey Assessments

Review of process performance and perceptions

Administration, communications, and customer service



Procedural Review

Identify procedural improvements including application updates, communications, and process improvements



Code and Policy

Recommend procedural changes

Recommend CTB Policy changes

Recommended Code changes

Statistical Analysis (ATCS Lead)

Weighting of the Factor Areas and Typologies

- Project Type
- Project Size
- Geography

Potential Biases

- Urban vs Rural
 - Project Size

Evaluation Measures

- Factor Analysis
- Current Conditions vs Future Conditions

Survey Assessments

Process Review Survey - ATCS Lead

- https://publicinput.com/smartscalesurvey
- Survey sent to 1,900 portal users and General Assembly, with feedback to be leveraged as key component of this Process Review
- Topics include overall impressions of SMART SCALE and identifying elements of SMART SCALE that should remain the same or be improved
- Survey open until March 10th

Round Procedural Survey - OIPI Lead

- Focused on Round 5 experience by Applicants
- Will be released by the end of February

Procedural Review (OIPI Lead)



SMART Portal

• Pre-Scoping, Pre-Application, Application



Screening

• VTrans, Readiness, Eligibility



Scoring

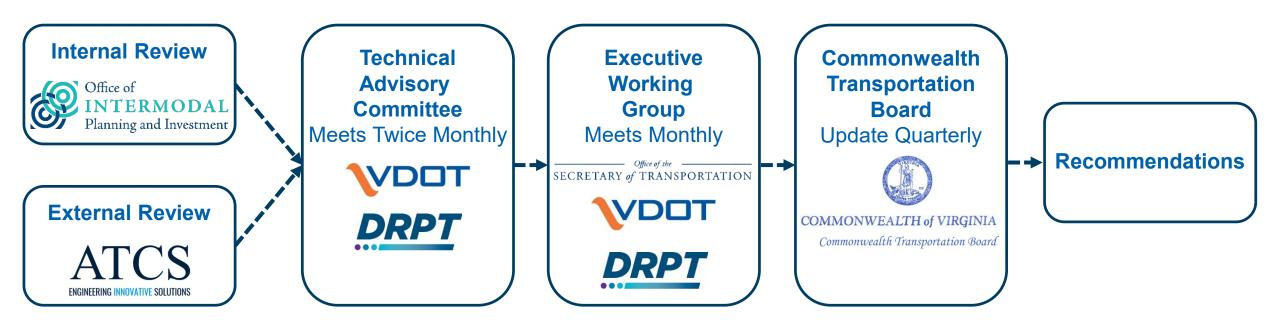
Process, Methodology



Communications

Website, References, Training, Videos

Review Organization



Composition of Review Teams

External Review

- Comprised of ATCS Staff
- Purpose
 - Combine independent Statistical
 Analysis and Process Review Survey
 - Provide recommendations for improvements to TAC and EWG

Internal Review

- Comprised of OIPI, VDOT, and DRPT Staff
- Purpose
 - Complete Round Procedural Review
 - Summarize statewide Lessons Learned Workshops, observations from the scoring teams, and the Applicant Survey, Ad Hoc Feedback (i.e., Emails and Letters)
 - Provide recommendations for improvements to TAC and EWG

Technical Advisory Committee

Composition

- Key VDOT Central Office SMART SCALE staff
- Key VDOT District Offices SMART SCALE staff
- DRPT SMART SCALE staff

Purpose

- Synthesize the findings of the External and Internal reviews
- Present findings and selected recommendations to the Executive Working Group

Executive Working Group

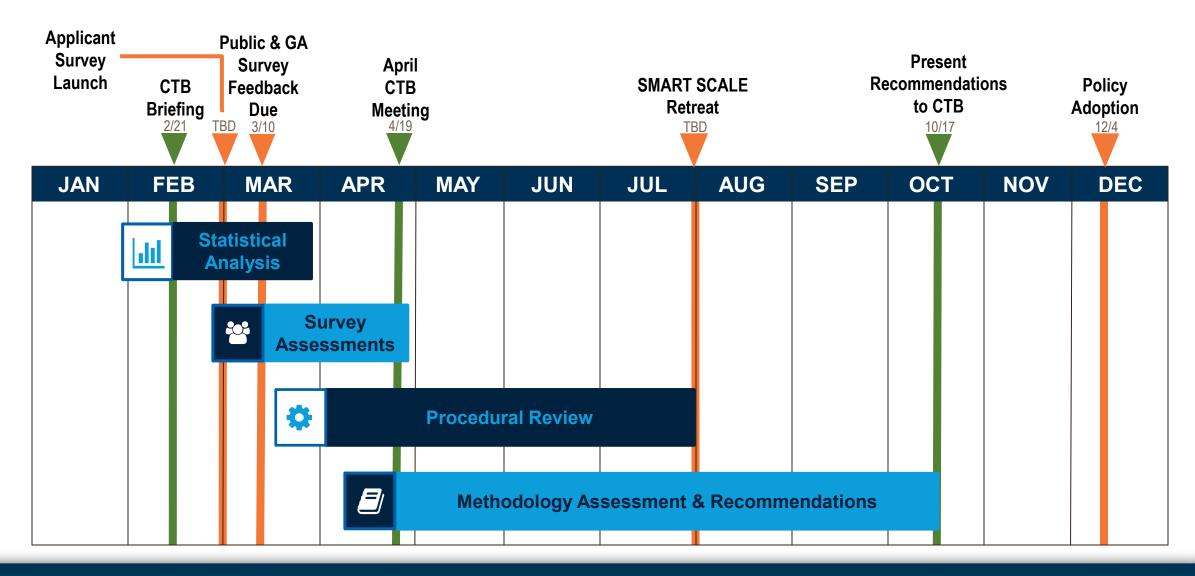
Composition

- Secretary's Office
- OIPI Director and key staff
- VDOT Commissioner and key staff
- DPRT Director and key staff

Purpose

- Consider the findings and recommendations presented by the TAC
- Recommend procedural, policy and code changes to the Secretary and CTB

Team Milestones / Timeline



CTB Meeting Outlook

- February/March: Summary of Process Review
- April: Overview of survey and historical data analysis. Summary of findings primarily focused on survey responses; no recommendations provided at this time
- July/August: Detailed overview of findings
- October: Final findings and recommendations presented
- December: Policy Adoption and other recommendations



COMMONWEALTH of VIRGINIA

Office of the

SECRETARY of TRANSPORTATION

Thank you.

Please contact Young Ho Chang with any questions or for additional information.

Young Ho Chang yhchang@atcsplc.com
571-436-3754















Virginia Passenger Rail Authority





Code of Virginia

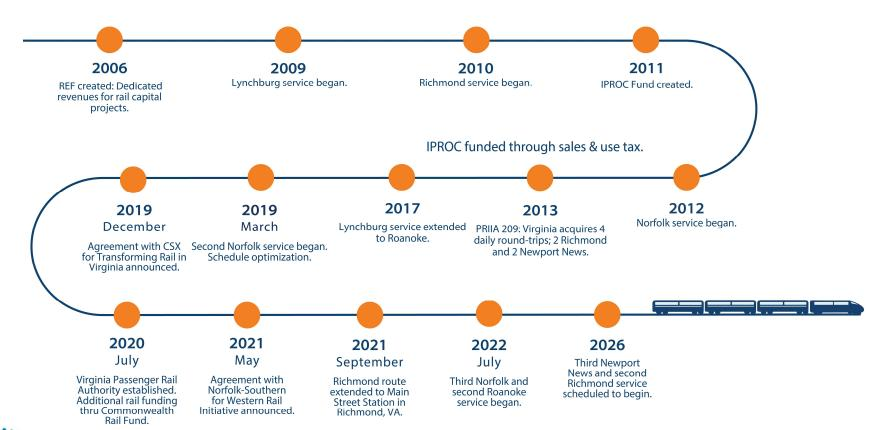
The law establishing the Virginia Passenger Rail Authority (VPRA) also established that the CTB should prescribe the form of the VPRA operating plan and budget.

33.2-298. Annual budget.

The Authority shall prepare and submit a detailed annual operating plan and budget to the Transportation Board by February 1 of each fiscal year. The Authority shall also prepare and submit for approval any proposed capital expenditures and projects for the following fiscal year to the Transportation Board by February 1. The Transportation Board shall have until May 30 to approve or deny any capital expenditures, and, in the event the Transportation Board has not approved or denied the Authority's proposed capital expenditures by such deadline, such expenditures shall be deemed approved. The operating plan and budget shall be in a form prescribed by the Transportation Board and shall include information on expenditures, indebtedness, and other information as prescribed by the Transportation Board.



Commitment to Rail in Virginia





Freight Railroad Agreements

I-95 Corridor

December 19, 2019: Virginia, CSX, Amtrak, and VRE announce landmark rail initiative, with end goal to separate freight and passenger service.

March 30, 2021: Virginia, Amtrak, VRE, CSX announce the signing of the Definitive Agreements.

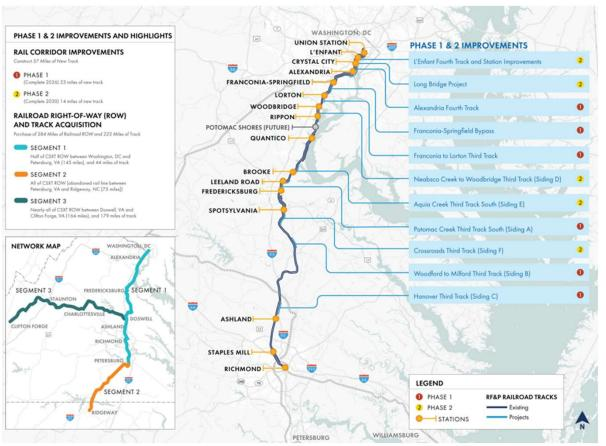
Western Rail Corridor

May 5, 2021: Agreement with Norfolk Southern Railway (NSR) to add second Roanoke train and expand to New River Valley announced.

January 10 & June 30, 2022: Definitive legal agreements between VPRA & NSR finalized in January; Financial close occurred in June after federal approval, title work, and due diligence completed.







Larger map: Phase-1-2-Improvements-and-Highlights-1.pdf(vapassengerrailauthority.org)



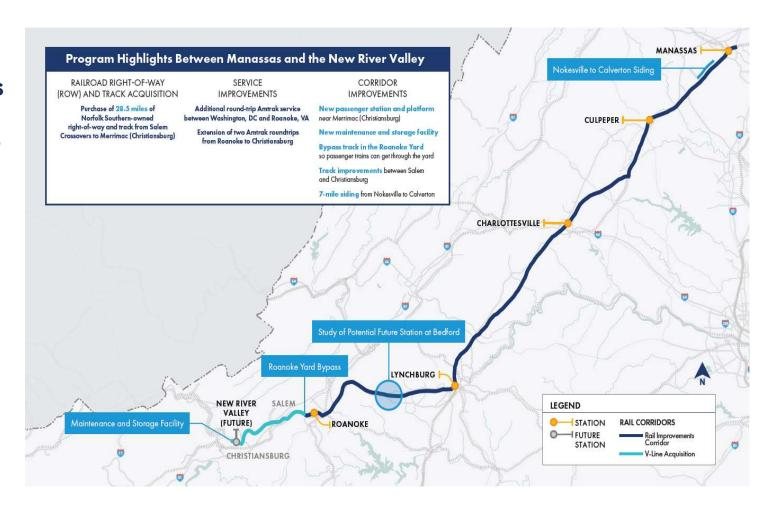
I-95 Corridor

- \$525m right-of-way and track acquisition from CSX:
 - Half of rail corridor from DC to Petersburg (RF&P)
 - Full corridor from Doswell, VA to Clifton Forge, VA (Buckingham Branch)
 - S Line corridor from Petersburg to Ridgeway,
 NC
- 10-year infrastructure build-out between DC and Hanover County, VA implemented in two phases – over \$4 Billion from 2021-2030
- Additional service (both Amtrak and VRE) at financial close and upon completion of each phase
- Path to **future separation of freight and passenger service**, as there is adequate right of way to build a 4-track corridor from DC to Richmond
- Corridor preservation for future intercity and highspeed rail

Western Rail Corridor

- Over \$400M worth of capital improvements
- Virginia purchased 28
 miles of the Virginian
 Line from Norfolk
 Southern
- 80,000 net new riders estimated in first year after the extension to the New River Valley






Future Service Expansion


Transforming Rail in Virginia: Passenger Rail Service Expansion

Planned Service Enhancements	2021	2022	2023	2024	2025	2026	2027	2028	2029	2030 and Beyond	Total Trains
VA Amturals CSV VDE Davita aughtin											

VA-Amtrak-CSX-VRE Partnership

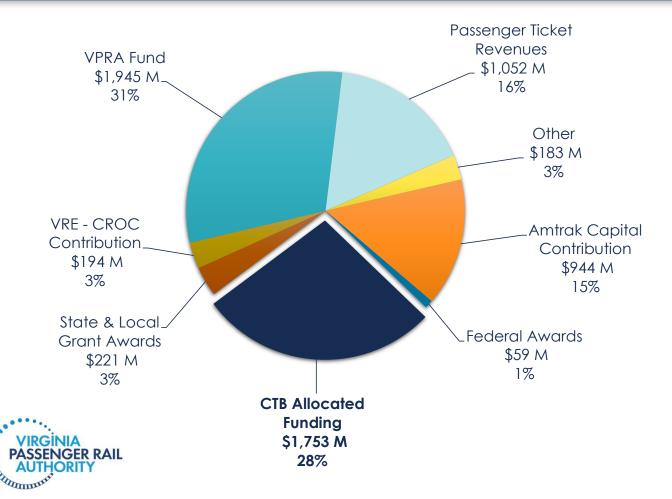


VA-Norfolk Southern Partnership





Sources of Funding - \$6.35B through FY30



VPRA Fund:

Dedicated VPRA revenue from Commonwealth Transportation Fund (CTF)

Amtrak Capital Contribution: Executed agreement for annual contribution on Phase 1 & 2 Projects

<u>Passenger Ticket Revenues:</u>
Conservative assumptions for passenger ticket revenue financing

CTB Allocated Funding:

- Priority Transportation Funds distributed through CTF allocation
- I-66 ITB PAYGO & Financing Contingent upon toll revenues rebounding
- I-95 Concession Funds required payments

FY24 Recommended VPRA Budget



FY24 Financial Plan

Inception through FY30



FY2024

Financial Plan

\$6.35 B







Uses

\$6.35 B



\$6.48 B





\$7.19 B

Funded VPRA Projects

\$6.48 B

Unfunded VPRA Projects



Sources

Primary Drivers Causing Decrease through FY30





\$129M	I-66 ITB Paygo (Original \$226M)
\$56M	Amtrak Revenues (Intra-VA & NEC)
\$22M	CROC Bond Financing (Increase in Interest Rates)



\$115M	Federal Grants & Local Contributions
\$96M	Commonwealth Rail Fund Estimates
\$84M	Budget Bill Item 447.10 (B2) for Long Bridge VRE Manassas Line service Improvements
\$41M	Other



Total \$129M

Funding Priorities Methodology

- ✓ Operations
- ✓ Capital & Operating Grants
- ☐ Capital Projects



FY26

X

FY20

Phase 1 - 2026

Completion of Phase 1 timeline projects provides:

- 2nd Richmond Train
- 3rd Newport News Train
- Extension to New River Valley

Phase 2 -2030

FY30

Completion of Phase 1 and Phase 2 projects provides:

- 3 new Richmond Trains
- 7.9 miles of passenger train separation
- Improved reliability



Uses: Application of Funding Methodology



✓ Indicates new FY24 project phase

O Budget informed by updated cost estimate; all other in-progress projects escalated 11%

*Not included in CRA Phase 1, to be completed by FY26

♦ Project added through Board Resolution

	Estimate	FY24	FY23	YOY	Total	Unfunded		
I-95 Corridor	Level	Budget	Approved	Change	Project	Portion	l I	
Phase 1 Timeline			Budget		Budget	i	i	
			0.0					
Alexandria Fourth Track	3	210	210	-	210	-		
Franconia to Lorton Third Track	2	230	209	•	230	-	i	
Franconia-Springfield Bypass	3	435	241	194	435	-	!	
Railroad Bridges over Newington Road	2	40	36	4	40	-		AII
Richmond Layover Facility*	1	39	36	3	39	<u>-</u>	i L	All
King and Commonwealth Bridges *0 🗸	1	56	3	53	56	-	! [Phases
Potomac Creek Third Track South (Siding A)	2	143	108	35	143	-		
Woodford to Milford Third Track (Siding B)	2	85	67	18	85	_	i	
Hanover Third Track (Siding C)	2	84	59	25	84	-		
Phase 2 Timeline			I			i		Designs 0
Long Bridge Project	2	2,279	2,039	240	1,890	389	L	Design &
Neabsco Creek to Woodbridge Third Track								Partial
(Siding D)	2	100	91	9	9	91		Construction
Aquia Creek Third Track (Siding E)	2	59	53	6	5			CONSTRUCTION
Crossroads Third Track (Siding F)	2	103	93	10	10	93	:	
Railroad Bridges over Route 1	2	64	57	7	6	58	i ⊳	Design
Lorton to Route 1 Third Track	2	23	21	2	2		! [Design
L'Enfant Fourth Track & Station Improvements	1	23	22	1	23	_	:	
Other						J		
Other: CIG Grant	7	3	2	1	3	-	I	
CSX Purchase	7	525	525	-	525	-	! !	
Transaction Costs	7	32	381	(6)	32	-	i	
Total I-95 Corrido	•	\$4,533	\$3,910	\$623	\$3,827	(\$706)	!	
Other Capital Projects						 	l I	
S-Line 60% Design Grant Match	7	6	-	6	-	6	i	
				To	tal Unfunded	(\$712)	I	



Uses Summary

Primary Drivers Causing Increase through FY30





Budget Component	Total Increase	Net Base Budget Increase	New Budget Item	Increase Overview
1-95 Corridor	\$623M	\$570M	\$53M	 Updated costs estimates as design advances Or 11% increase to base budgets adjusted to account for economic impact
Western Rail Corridor	\$64M	\$64M	-	- Budgets refined as project development continues
Other Capital Projects	\$59M	\$53M	\$6M	- Funding for S-line design & management reserve
Capital & Operating Grants	\$12M	\$9M	\$3M	New VRE Pass through GrantsContinued obligations for VRE track lease
Operations	\$83M	\$83M	-	- Amtrak train operations expenses & administrative needs
Total	\$841M	\$779M	\$62M	

Uses: Timing of Capital Projects Funding Shortfall



Capital Project Category	Total Project Budget	VPRA Project Budget	Unfunded Project Budget	FY23	FY24	FY25	FY26	FY27	FY28	FY29	FY30
I-95 Corridor	\$4,532.5	\$3,826.5	\$706.0	\$0.4	\$0.8	\$29.3	\$39.9	\$23.4	\$119.7	\$362.7	\$129.8
Western Rail Corridor	273.9	273.9	-	_	-	-	-	-	_	_	-
Other Capital Projects	109.5	103.8	5.7	-	1.0	4.7	-	-	_	_	-
Total	\$4,915.9	\$4,204.2	\$711.7	\$0.4	\$1.8	\$34.0	\$39.9	\$23.4	\$119.7	\$362.7	\$129.8



Potential Funding Opportunities

- Federal Grants
 - FTA Capital Investment Grant (\$500M August 2023)
 - FRA Grants: Federal State Partnership, CRISI (\$300M November 2023)
 - DOT Multimodal Project Discretionary Grants (\$50M)
- CTB Allocated Funds
 - I-66 ITB Toll Revenue Rebound (\$125M September 2023)
 - Priority Transportation Fund (\$75M)
- Amtrak Operation Revenues and Expense Management (\$50M July 2023)
- Passenger Ticket Financing (\$100M March 2024)
- Other Entities



THANK YOU

Questions?



Appendix A Uses: Western Rail Corridor



Western Rail Corridor	Estimate Level	FY24 Budget	FY23 Approved Budget	YOY Change	Total Project Budget	Unfunded Portion
New River Valley Platform & Track						
Improvements*	1	86	42	44 i	86	- 5
V-Line Tunnels	1	48	48		48	- !
Capital Improvements - Bridges	1	31	31	- i	31	-
Capital Improvements - Other	1	36	6	30	36	- !
V-Line Positive Train Control*	1	32	32	_	32	_ ;
V-Line ROW Transaction Costs	7	3	13	(10)	3	-
V-Line ROW Purchase	7	38	38		38	_ i
Total Western Rail Corrido	r	\$274	\$210	\$64	\$274	<u> </u>
					l l	

*Projects combined in FY23 budget



Appendix B Uses: Other Capital Projects



Other Capital Projects		FY24 Budget	FY23 Approved Budget	YOY Change	Total Project Budget	Unfunde Portior
Ettrick Station Improvements - SOGR	1	12	. 12	_	12	
Platform Improvements - SOGR/ADA	1	21	21	- i	21	i
S-Line 30% Design	7	39	1	38	39	
S-Line 60% Design Grant Match 🗸	7	6	-	6	- 1	i
Management Reserve	7	30	15	15	30	
Purchase of St. Julian's Yard: Amtrak Train Service Facility	7	2	2	-	2	
Total Other Capital Projects		\$110	\$51	\$59	\$104	(:
				<u>'</u>	The state of the s	

✓ Indicates new FY24 project



Appendix C Uses: Capital & Operating Grants



		FY23			
	FY24	Approved	YOY	Total VPRA	Unfunded
Capital & Operating Grants	Budget	Budget	Change	Grant Funding	Portion
VRE Passthrough Grants	186	171	15	187	_
Track Lease Payment-Amtrak	61	49	12	61	=
Track Lease Payment-Norfolk Southern	25	23	2 !	25	_
Newport News Station, Platform, & Service Facility	21	21	-	21	=
Arkendale to Powell's Creek 3rd Track	101	101	- i	101	-
PIDS: Ashland & Richmond Main St. Stations	1	1	-!	1	=
Positive Train Control	16	16	-	16	-
Amtrak Train Equipment - New Service	17	34	(17) i	17	=
Roanoke Yard Improvements	37	37	!	37	-
Western Rail Initiative Grant *	132	132	-	132	-
DC2RVA FRA Grant Match	1	1	= I	1	-
DRPT Planning Grants	2	2	- !	2	=
Marshalling Yard Expansion	8	8	- i	8	-
Central Rail Yard Expansion	6	6	- !	6	-
Front Royal Expansion	6	6	_	6	-
Total Capital & Operating Grants	\$620	\$608	\$12 i	\$620	-
			 4		



Appendix D Uses: 10-Year Operations Plan



Operations	FY24 Plan	FY23 Plan	YOY Change	Budget through FY30	Unfunded Portion	
Amtrak Operations	857	853	4	857	-	
Amtrak Charge per Passenger mile on NEC	301	288	13	301	-	
Amtrak Equipment Capital Use Charge	105	56	49	105	-	
Amtrak Re-Fleet Effort	-	30	(30)	-	-	
Liability Insurance	20	10	10	20	i -	
Administrative Costs	192	157	35	192	-	
Other Operations	180	178	2	180	i -	
Total Operations	\$1,655	\$1,572	\$83	\$1,655	-	
			L			







Recommended Use of Reserves Established for Fiscal Year 2023

Laura Farmer February 21, 2023

Recommended Use of Budgetary Reserves

- Reserves established for FY 2023 for the potential impact of fuel costs on paving contracts and VDOT operations
 - □ Totaled \$198.9 million for VDOT and established share for localities
- Review of paving commitments and contractual adjustments for fuel and asphalt for 2022 paving season complete for VDOT
 - Recommend release of \$90.3 million from reserve
- Review of cost of fuel for VDOT operations
 - Recommend release of \$6.5 million from reserve
- These amounts represent 61.1% of the established reserves for VDOT.
 Corresponding release recommended for localities



Program Reserves

Cost Driver/Program Area	FY 2023 Reserve	Recommended Release
VDOT Maintenance Program - Fuel for Operations	\$24,000,000	\$6,500,000
VDOT Maintenance Program - Fuel and asphalt adjustments for Maintenance Paving Contracts	134,599,300	90,355,943
Financial Assistance to Localities – Proportional share of VDOT recommendation (23.1% of maintenance funding provided)	40,335,700	24,639,971
TOTAL	\$198,955,000	\$121,475,914





FY 2023 - Update Urban and County Street Maintenance Payments

Highway Maintenance and Operations Fund (HMOF) and Fuel Reserves Additional Payments FY2023

Fuel Reserves for VDOT and Financial Assistance for Localities:

Evaluation of need made in December (after impacts of paving season)

Recommendation to release \$24.6 million for all localities (Corresponds to release of 61.1% of VDOT reserves); \$20,923,190 to Cities/Towns; \$3,716,781 to Arlington & Henrico

Urban Payments to Cities and Certain Towns and Certain Counties for Street Maintenance

Board approved FY2023 Payments in June 2022

Budget of \$432,293,440.99 to 85 Cities and Urban Towns (Urban System)

Budget of \$74,891,566 to Arlington and Henrico

Appropriations Act:

Budget Bill provided for increase of \$15M in FY 2023 for Urban System, but Bill approval was too late for initial CTB approval (June 2022)

VDOT to provide additional payments to Cities/Towns, Arlington/Henrico in final two quarters of FY23



Urban Maintenance Program Street Maintenance Payments

Eligibility Requirements for Maintenance Payments:

Urban street acceptance criteria established in Code Section 33.2-319

CTB approves mileage additions/ deletions

Arterial Routes Inspected annually

Payment - General

Payments based on moving lane miles (available to peak-hour traffic)

CTB approves payment amounts to localities

Localities annual growth rate is based upon the base rate of growth for VDOT's maintenance program

Equal Payments to localities made quarterly

Payment Categories – Based on Functional Classifications

Principal and Minor Arterial Roads

Collector Roads and Local Streets



County (Arlington/ Henrico) Street Maintenance Payments

Eligibility Requirements

Established by Code Section: 33.2-366

These counties maintain their own systems of local roads

Annual submission of additions/ deletions provided by county

Annual arterial inspection not required by Code

Payment - General

No differential in payment rates based on Functional Classifications

CTB approves payment amounts to localities

Annual growth rate is based upon the base rate of growth for VDOT's

Maintenance Program

Payments to localities made quarterly



Additional Quarterly Payments - FYI

Overweight Permit Fees – Distributed equally across Urban System and Arlington/Henrico Counties based on lane mileage

- \$1 Million (\$250,000 quarterly) to City of Chesapeake for additional maintenance costs of Moveable Bridges; Payments began in 2005
- \$1 Million Virginia Port Authority Payment compensating Localities with Taxexempt Real-estate (Newport News, Portsmouth, Norfolk, Warren County)

NOT IMPACTED BY TODAY'S ACTION



Updated FY2023 Urban System/Counties Payments

Original FY 2023 Payment Rates:

- Urban System Principal and Minor Arterial Roads ≈ \$24,012 per lane mile
- Urban System Collector Roads and Local Streets ≈ \$14,098 per lane mile
- Arlington ≈ \$20,499 per lane mile
- Henrico ≈ \$14,916 per lane mile

New Payment Rates for Quarter 3 and 4

- Principal and Minor Arterial Roads ≈ \$28,012 per lane mile
- Collector Roads and Local Streets ≈ \$16,447 per lane mile
- Arlington ≈ \$21,517 per lane mile
- Henrico ≈ \$15,657 per lane mile



Updated FY2023 Urban System/Counties Payments

Next Step: Approval of Resolutions for Revised Maintenance Payments in Quarters 3 and 4, FY 2023











Commonwealth Transportation Board Workshop

Jitender Ramchandani, AICP, PMP Virginia Office of Intermodal Planning and Investment (OIPI)









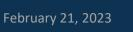








VIRGINIA



PURPOSE OF THE PRESENTATION

- The purpose of this presentation is to:
 - Provide an overview of VTrans, Virginia's Transportation Plan.
 - Share the upcoming activities and timeline.





PURPOSE OF VTRANS

- VTrans satisfies the Federal requirements for States to develop a transportation plan (23 CFR § 450.216) and a freight plan (49 U.S.C. § 70202).
- VTrans addresses requirements included in the Code of Virginia.
 - ➤ Commonwealth Transportation Board (CTB) shall conduct acomprehensive review of statewide transportation needs (§ 33.2-353).
 - CTB must submit the state plan document to the Governor and the General Assembly at least once every four years (§ 33.2-353).



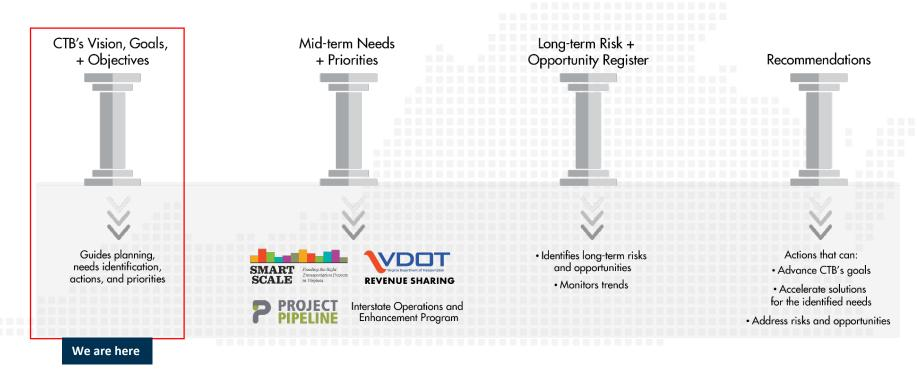
PURPOSE OF VTRANS (CONT.)

- VTrans serves as the CTB's statewide planning process, which:
 - Identifies transportation needs and priority locations.
 - **>** Establishes a common and comprehensive understanding of risks and opportunities due to external factors.
 - Informs decision-making based on identified needs, priority locations, risks, and opportunities.



VTRANS FOCUS AREAS

VTrans is a collection of four CTB policies.





VISION, GOALS, AND OBJECTIVES



In 2020, CTB adopted Vision, Goals, and Objectives.

CURRENT VISION

Virginia's transportation system will be Good for Business, Good for Communities, and Good to Go.

Virginians will benefit from a sustainable, reliable transportation system that advances Virginia businesses, attracts a 21st century workforce, and promotes healthy communities where Virginians of all ages and abilities can thrive.

Goal A: Economic Competitiveness and Prosperity
Goal B: Accessible and Connected Places
Goal C: Safety for All Users
Goal D: Proactive System Management
Goal E: Healthy,

CURRENT OBJECTIVES

- Reduce the amount of travel that takes place in severe congestion
- Reduce the number and severity of freight bottlenecks
- Improve reliability on key corridors for all modes

- oal B:
- ccessible and onnected Places

CURRENT GOALS

- Reduce average daily trip lengths in metropolitan areas
- Increase the accessibility to jobs via transit, walking, and driving in metropolitan areas

Reduce the number and rate of motorized fatalities and serious injuries

Reduce the number of non-motorized fatalities and serious injuries

Reduce average peak-period travel times in metropolitan areas

- oal C:
- oal D:
- Improve the condition of all bridges based on deck area
- Increase the lane miles of pavement in good or fair condition
- Increase percent of transit vehicles and facilities in good or fair condition
- oal E: Reduce per-capita vehicle miles traveled
 - Reduce transportation related NOX, VOC, PM, and CO emissions
- Sustainable Transportation Increase the number of trips traveled by active transportation (bicycling Communities and walking)

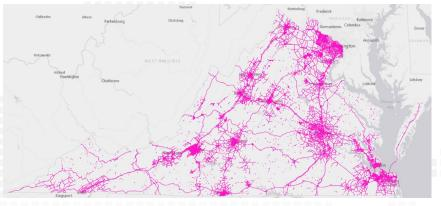


MID-TERM NEEDS + PRIORITIES (NEXT 10 YEARS)

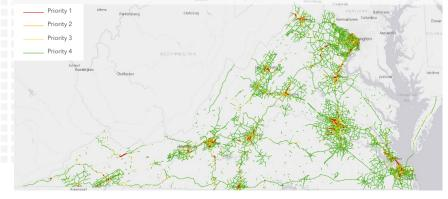


- In 2020, CTB adopted a policy to identify transportation needs, and in 2021, a policy to prioritize transportation needs.
 - These CTB policies establish need categories and criteria or thresholds.
 - Examples of transportation need categories include:
 - Congestion Mitigation
 - Travel Time Reliability
 - Safety
 - Transit access

VTrans Mid-term (next 10 years) Need Locations



Construction District Priority Locations







Significance of the Mid-term Needs and Priorities

- ➤ The CTB-identified transportation needs are used to screen funding requests submitted for the SMART SCALE program.
- Projects that address the CTB-identified transportation needs receive priority consideration in VDOT's Revenue Sharing program.
- Based on the current CTB policy, higher priority locations (Priorities 1 and 2) become eligible for state assistance for project development and advance planning activities through the Project Pipeline program



LONG-TERM RISK + OPPORTUNITY REGISTER (NEXT 20+ YEARS)



In 2021, CTB adopted a policy to monitor ten (10) external factors and their cumulative impact on Virginia's transportation system to develop and update the long-term risk and opportunity register.



RECOMMENDATIONS



- In 2021, CTB adopted recommendations to:
 - Ensure progress toward the CTB's vision, goals, and objectives.
 - Accelerate solutions that address identified needs and priority locations.
 - Mitigate risks and maximize opportunities for Virginia's transportation system due to external factors such as technological advancements, changes in consumption patterns, etc.



NEXT STEPS (2023)

March: Discuss the Vision, Goals, and Objectives.

April: Present draft VTrans Vision, Goals, and Objectives.



May:

Request action on Vision, Goals, and Objectives

September: Present modifications to the policy to identify and prioritize needs.



October:

Request action related to the policy to identify and prioritize mid-term needs.



NEXT STEPS (2024, 2025)



2024:

Request action related to the Long-term Risk and Opportunity Register.



2025:

Request action related to the Recommendations.













Director's Report

February 2023





Rail Highlights

Grant Programming

- Four Project Site Visits
- One Rail Industrial Access Application Approved by CTB
- One Pre-Application Meeting

Statewide Planning

- Four Stakeholder Coordination Meetings
- Three Applications for FRA Corridor ID-Program under development
- DRPT accepted to present Virginia State Rail Plan at the AASHTO GIS-Transportation conference

FY2024 Grant Application Summary

FREIGHT: Four applications for \$4.1M

Shortline Preservation: 16 applications for \$26.9M

DRPT Director met with Bristol Chamber of Commerce to discuss potential future rail service

Inspection of Rail Preservation work Inspection of Rail on the Shenandoah Valley Railroad Preservation work on the Buckingham Branch Railroad (Charlottesville to Goshen, VA) CTB approves Rail Inspection of newly Industrail Access grant completed rail spur for Hershey Virginia (Rail Industrial Access) at Phoenix Packaging in Dublin, VA **DRPT** hosts United Kingdom Embassy partners to discuss

Site inspection of the

Rail Industrial Access Tucker Timber project in Keyesville, VA. Rail Chief attended the AASHTO CORT Conference; including passenger and freight rail discussions with Federal Government and partner state representatives.

Director of Rail Planning attended FRA Amtrak Daily Long-Distance Service Study meeting.

> Rail Staff attended FREIGHT pre-application meeting with Chesapeake area company

rail in Virginia

Public Transportation Highlights

- Applications for operating and capital funding were received in early February
- Applications are being evaluated for eligibility and will be scored in accordance with MERIT criteria
- FY2024 Capital Application Summary:

Project Type	Number	Total Cost	State Request
State of Good Repair	306	\$111M	\$66M
Minor Enhancement	125	\$59M	\$38M
Major Enhancement	3	\$170M	\$32M
Total	434	\$340M	\$136M

- 39 operating applications were received for what is anticipated to be approximately \$120M in operating assistance
- 31 applications for the Technical Assistance program were received – highest number ever
- 12 applications were received for the Demonstration Assistance program that funds new services or programs
- 9 applications were received for the Workforce Development program to fund transit interns
- Commuter Assistance Program received 15 applications for operating and 13 applications for project assistance
- Virginia Breeze recognized by the American Public Transportation Association with a national award for best marketing and communications campaign-social media

Administrative Highlights

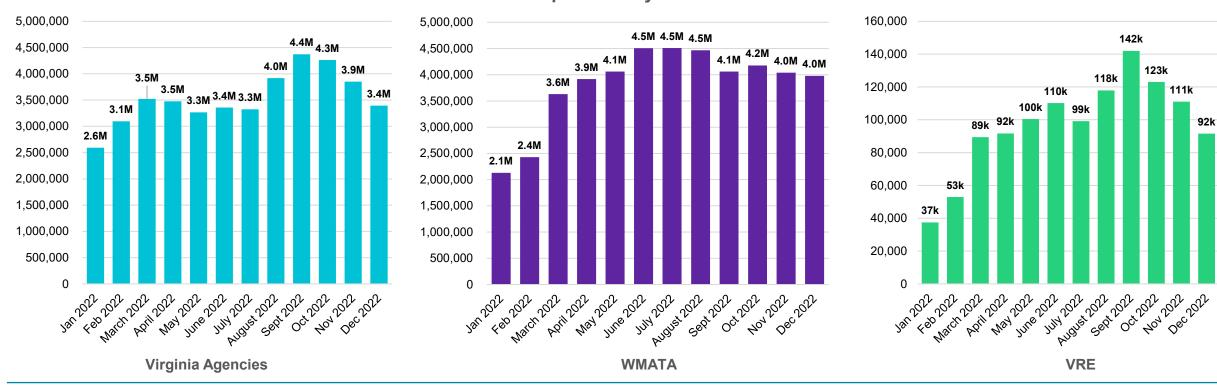
- Maximum Employment Level: 72
- Current Employment: 60
- Vacancy Rate: 17 percent, including Chief Financial Officer
- FY22 Turnover Rate: 31 percent
- New Hires/Promotions:
 - Cordelia Akompong: Promoted to Grants Financial Manager
 - Amy Garbarini: Promoted to NOVA Manager of Transit Planning
 - Jessica Maffey: Hired as a Transit Programs Manager
 - Katy Miller: Transit Programs Manager; previously Rail Grants Specialist
 - Mike Mucha: Transferred to NOVA as Transit Programs Manager

General Assembly Highlights

- SB1079 (Cosgrove)/HB1496 (Austin):
 - Passed both houses unanimously
 - Makes changes to the Commonwealth Mass Transit Fund by creating a separate category of funds for the Virginia Railway Express—Virginia's sole commuter rail provider
 - Provides additional CTB oversight requirements for VRE and Washington Metropolitan Area Transit Authority
 - Is one of the Governor's transportation priorities for 2023 session
- SB1326 (McClellan)/HB 2338 (McQuinn)
 - Allows the CTB to allocate up to 30 percent of Transit Ridership Incentive Program funds for bus shelters and electric bus infrastructure

Statewide Transit Ridership

Statewide Transit Ridership – January 2022 to December 2022



Agencies	Jan 2022	Feb 2022	March 2022	April 2022	May 2022	June 2022	July 2022	August 2022	Sept 2022	Oct 2022	Nov 2022	Dec 2022	Total
Virginia Agencies	2,592,784	3,095,840	3,520,985	3,475,905	3,264,947	3,357,208	3,325,328	3,918,682	4,370,401	4,261,450	3,850,933	3,393,853	42,428,316
VRE	37,487	52,916	89,455	91,685	100,424	110,208	99,120	117,880	141,963	122,984	111,028	91,597	1,166,747
WMATA	2,129,886	2,428,198	3,631,074	3,918,027	4,062,153	4,505,702	4,509,235	4,466,511	4,061,584	4,178,637	4,040,866	3,979,130	45,911,003
All Agencies + VRE + WMATA	4,760,157	5,576,954	7,241,514	7,485,617	7,427,524	7,973,118	7,933,683	8,503,073	8,573,948	8,563,071	8,002,827	7,464,580	89,506,066

December Statewide Ridership Comparison: Year-to-Year

Transit ridership for Virginia agencies in December 2022 was 12% higher than last year.

78% of pre-pandemic levels.

VRE ridership in December 2022 was 71% higher than last year.

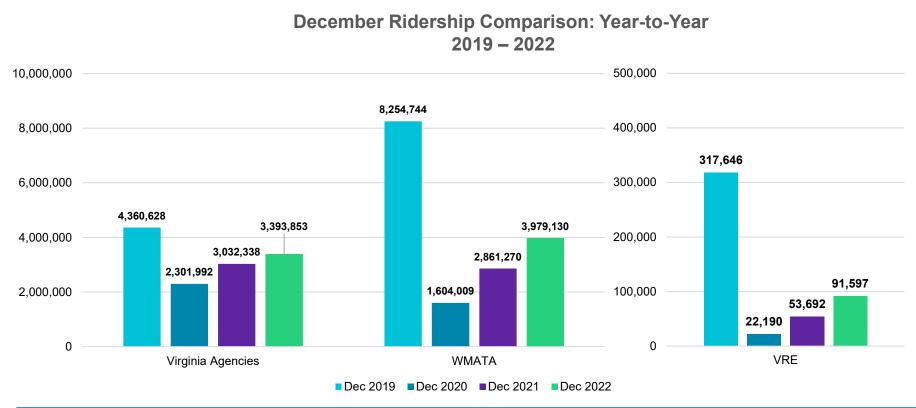
29% of pre-pandemic levels.

WMATA ridership in December 2022 was 39% higher than last year.

- Bus ridership grew 15%
- Heavy rail (Metro) grew 48%

December 2022 WMATA ridership was 48% of pre-pandemic levels.

- Bus ridership was 72%
- Heavy rail (Metro) was 44%



Mode	Dec 2019	Dec 2020	Dec 2021	Dec 2022	Dec 2022 vs 2019	Dec 2022 vs 2020	Dec 2022 vs 2021
Virginia Agencies	4,360,628	2,301,992	3,032,338	3,393,853	-22%	47%	12%
VRE	317,646	22,190	53,692	91,597	-71%	313%	71%
WMATA	8,254,744	1,604,009	2,861,270	3,979,130	-52%	148%	39%
All Agencies + VRE + WMATA	12,933,018	3,928,191	5,947,300	7,464,580	-42%	90%	26%

Virginia Breeze Ridership - December

In December 2022, ridership totaled 5,411 which was:

- 189% higher than original estimates, and
- 48% higher than December 2021

Overall on-time-performance was 74% and farebox recovery was 41%

VA Breeze contributed to a reduction of 243 metric tons of CO₂ equivalent emissions

Valley Flyer:

- Ridership 38% higher than Dec 2021
- Farebox Rev. 36% higher than Dec 2021

Piedmont Express:

- Ridership 26% higher than Dec 2021
- Farebox Rev. 26% higher than Dec 2021

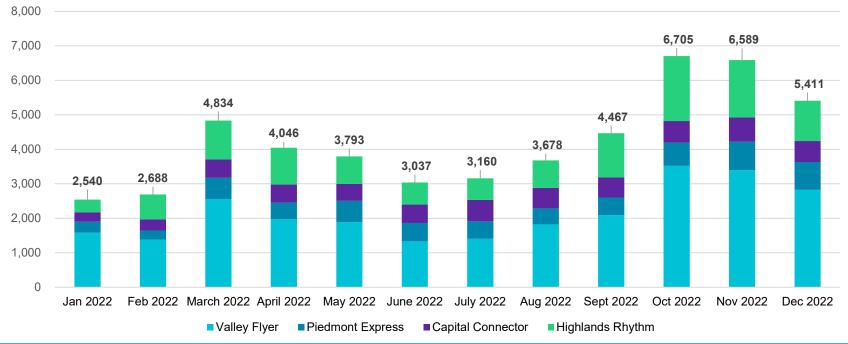
Capital Connector:

- Ridership 53% higher than Dec 2021
- Farebox Rev. 61% higher than Dec 2021

Highlands Rhythm:

- Ridership 88% higher than Dec 2021
- Farebox Rev 96% higher than Dec 2021

Virginia Breeze Ridership by Route – January 2022 to December 2022



Route	Jan 2022	Feb 2022	March 2022	April 2022	May 2022	June 2022	July 2022	Aug 2022	Sept 2022	Oct 2022	Nov 2022	Dec 2022	Total
Valley Flyer	1,581	1,381	2,561	1,975	1,888	1,329	1,405	1,820	2,091	3,519	3,394	2,826	25,770
Piedmont Express	319	263	611	475	618	537	507	464	511	672	827	808	6,612
Capital Connector	275	321	536	528	490	533	621	597	581	627	701	606	6,416
Highlands Rhythm	365	723	1,126	1,068	797	638	627	797	1,284	1,887	1,667	1,171	12,150
All Routes	2,540	2,688	4,834	4,046	3,793	3,037	3,160	3,678	4,467	6,705	6,589	5,411	50,948

Virginia-Supported Monthly Ridership by Route 2022 vs 2019

The largest prepandemic ridership increase was Route 50: Norfolk at 48.8%. (+13,780)

Three of four routes saw an increase in ridership when compared to 2019.

